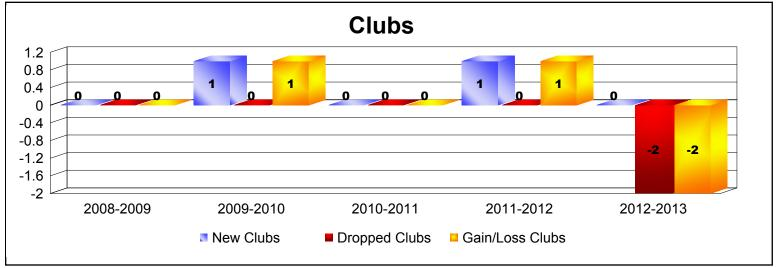
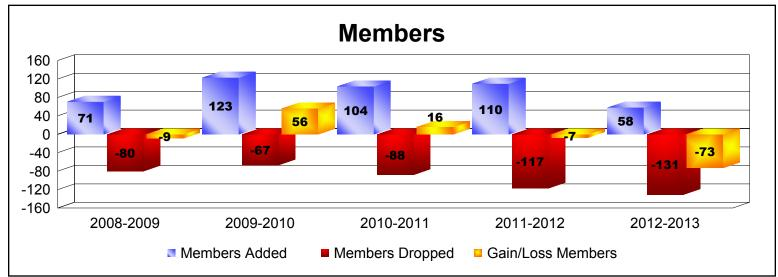
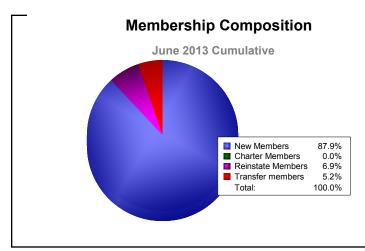
District 38 I

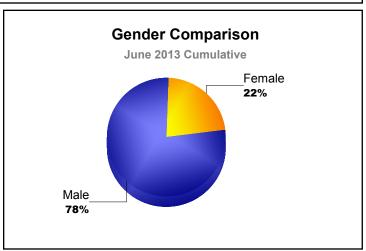
As of June 2013 Cumulative

Year	New Clubs	Dropped Clubs	Gain/ Loss Clubs	New Members	Charter Members	Reinstate Members	Transfer Members	Total Member Added	Total Members Dropped	Gain/ Loss Members
2008-2009	0	0	0	66	0	1	4	71	-80	-9
2009-2010	1	0	1	58	61	2	2	123	-67	56
2010-2011	0	0	0	86	10	1	7	104	-88	16
2011-2012	1	0	1	73	27	2	8	110	-117	-7
2012-2013	0	-2	-2	51	0	4	3	58	-131	-73
Average	0	0	0	67	20	2	5	93	-97	-3









MBR0065 Page 1 of 1 9/12/2013 11:20:33AM